

TOOLS NEWS

DLC Coated End Mill


DLC-2NB



"DLC coated ball nose end mill" Newly added to DLC coated end mill series.

High performance is realized in milling of non-ferrous materials such as Al-alloy, graphite and plastic.

Abundant lineup of minimum R0.1mm.



DLC Coated End Mill

DLC-2MB

2 flute DLC coated ball nose end mill (M)



"DLC coated ball nose end mill" Newly added to DLC coated end mill series.

Due to applying DLC coating with superior anti-adhesion, high performance is realized in milling of non-ferrous materials.

Abundant sizes at small radius of ball nose standards.

- Due to abundant lineup of 19 size in total, diverse machining is possible.
- High performance is realized in milling of non-ferrous materials such as Al-alloy, graphite, plastic and FRP.

Applying for new developed DLC coating. The hardness of film such as diamond is realized with high adhesion.

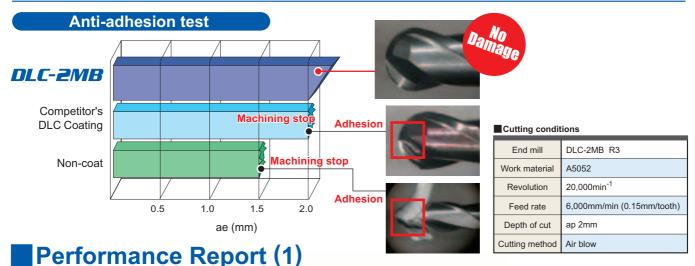
Adhesion used to be the weak point of DLC coating. We developed original DLC coating with obtains superior adhesion level (Co-developed with NAGATA SEIKI CO., LTD.).

Close hardness Diamond

■ Characteristic of DLC coating

	DLC	Competitor's DLC	Diamond	TiN	
Hardness (HV)	6,000-7,000	1,000-7,000	7,000-10,000	2,000	
Friction coefficient	0.1	0.1	0.4	0.4	


Machining Example



Machining for Al-alloy (A5052)

After 6 hours machining,

No Damage.



■Cutting conditions

End mill	DLC-2MB R5
Work material	A5052
Revolution	12,000min ⁻¹
Feed rate	2,200mm/min (0.09mm/tooth)
Depth of cut	ap 0.2mm pf 0.2mm
Cutting method	Emulsion

MITSUBISHI

DLC-2MB

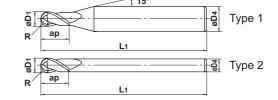
Ball Nose, Medium, 2 flute, For Non-ferrous material





D1≤6 0 — -0.020 6<D1 0 — -0.030













 Due to applying DLC coating with superior anti-adhesion, high performance is realized in milling of non-ferrous materials such as Al-alloy, FRP, Copper-alloy and graphite.

Unit: mm

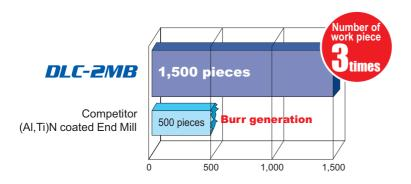
Order Number	Radius of ball nose R	Dia. D1	Length of Cut ap	Overall Length L1	Shank Dia. D4	No. of Flute N	Stock	Туре
DLC2MBR0010	0.1	0.2	0.4	40	4	2	0	1
R0015	0.15	0.3	0.6	40	4	2	0	1
R0020	0.2	0.4	0.8	40	4	2	0	1
R0025	0.25	0.5	1	40	4	2	0	1
R0030	0.3	0.6	1.2	40	4	2	•	1
R0040	0.4	0.8	1.6	40	4	2	•	1
R0050	0.5	1	2.5	40	4	2	•	1
R0075	0.75	1.5	4	40	4	2	•	1
R0100	1	2	6	60	6	2	•	1
R0125	1.25	2.5	6	60	6	2	•	1
R0150	1.5	3	8	70	6	2	•	1
R0200	2	4	8	70	6	2	•	1
R0250	2.5	5	12	80	6	2	•	1
R0300	3	6	12	80	6	2	•	2
R0400	4	8	14	90	8	2	•	2
R0500	5	10	18	100	10	2	•	2
R0600	6	12	22	110	12	2	•	2
R0800	8	16	30	140	16	2	•	2
R1000	10	20	38	160	20	2	•	2


lacktriangle: Inventory maintained. \bigcirc : To be on sale.


Performance Report (2)

Ply-carbonate

Compare with (AI,Ti)N coated end mill, Long tool life without burr.







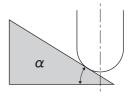
..... Machining point

End mill	DLC-2MB R0.3
Work material	Ply-carbonate
Revolution	12,000min ⁻¹
Feed rate	900mm/min (0.03mm/tooth)
Depth of cut	ap 0.1mm
Cutting method	Dry

DLC-2MB

Ball Nose, Medium, 2 flute, For Non-ferrous material

Work material	Aluminium alloy A7075				Cast aluminium AC4B					
R	α≤15°		α>	α>15°		α≤15°		α>15°		
(mm)	Revolution (min ⁻¹)	Feed rate (mm/min)			Feed rate (mm/min)	Revolution (min ⁻¹)	Feed rate (mm/min)			
R 0.1	40,000	350	40,000	260	40,000	280	40,000	210		
R 0.15	40,000	480	40,000	360	40,000	380	40,000	290		
R 0.2	40,000	600	40,000	450	40,000	480	40,000	360		
R 0.25	40,000	800	40,000	600	40,000	640	40,000	480		
R 0.3	40,000	1,000	40,000	750	40,000	800	40,000	600		
R 0.4	40,000	1,500	40,000	1,100	40,000	1,200	40,000	880		
R 0.5	40,000	2,000	40,000	1,500	40,000	1,600	40,000	1,200		
R 0.75	40,000	2,200	40,000	1,600	40,000	1,800	40,000	1,300		
R 1	40,000	2,800	40,000	2,200	40,000	2,200	32,000	1,400		
R 1.25	40,000	3,200	38,000	2,200	32,000	2,000	30,000	1,400		
R 1.5	40,000	4,000	32,000	2,600	32,000	2,600	26,000	1,700		
R 2	30,000	4,200	24,000	2,800	24,000	2,700	19,000	1,800		
R 2.5	24,000	4,400	19,000	2,800	19,000	2,800	15,000	1,800		
R 3	20,000	4,000	16,000	2,800	16,000	2,600	13,000	1,800		
R 4	15,000	3,600	12,000	2,400	12,000	2,300	9,600	1,500		
R 5	12,000	3,600	9,500	2,000	9,600	2,300	7,600	1,300		
R 6	10,000	3,200	8,000	2,200	8,000	2,000	6,400	1,400		
R 8	7,500	2,800	6,000	1,800	6,000	1,800	4,800	1,200		
R10	6,000	2,500	4,800	1,600	4,800	1,600	3,800	1,000		
Depth of cut	≤0.2R(R<0.5) ≤0.4R(R≥0.5) ≤0.2R R:Radius									



- 1) α is the inclination of the machined surface.
- 2) If the rigidity of the machine or the workpiece installation is very low, or chattering and noise are generated, please reduce the revolution and the feed rate proportionately.
- 3) If the depth of cut is shallow, the revolution and feed rate can be increased.
- 4) For milling of GFRP, please reduce the revolution and feed rate to 50% of the table figure of aluminium alloy. Please adjust the depth of cut according to the quality of GFRP. (GFRP=Glass Fibre Reinforced Plastic)
- 5) Water-soluble cutting fluid is recommended.



JOA-FM0941

★MITSUBISHI MATERIALS KOBE TOOLS

Overseas Operations Center: Cutting Tools

KFC bldg., 8F, 1-6-1, Yokoami, Sumida-ku, Tokyo 130-0015, Japan 17401, Eastman Street, Irvine, California, 92614, USA TEL 81-3-5819-8771 FAX 81-3-5819-8774

MMC HARTMETALL GmbH

Comeniusstr.2, 40670, Meerbusch GERMANY TEL 49-2159-9189-0 FAX 49-2159-50462

MITSUBISHI MATERIALS U.S.A. CORPORATION Headquarters

TEL 1-949-862-5100 FAX 1-949-862-5180

MMC METAL SINGAPORE PTE LTD.

10, Arumugam Road, #04-00 Lion Industrial Bldg.,409957, SINGAPORE TEL 65-6743-9370 FAX 65-6749-1469